

Arcturus Concave

Linear Profile

Wide ranging minimalist linear fixtures

A family of fixtures with minimalist styling and carefully crafted linear light distributions. Various options exist within the range for suspended, direct ceiling fix and wall mounting to suit a multitude of installation requirements.

- Multiple mounting options
- Housings 100% recyclable T6061 aluminium.
- Outputs up to 4461 lm/m.
- Efficiency up to 122 lm/W.
- CRI 80 values.
- IP20 (indoor) environmental rating.
- Choice of fixed and tunable colour temperatures, in addition to RGBW colour mixing options.
- Low glare options delivered by recessed optics.
- Built-in or external drivers depending on model.
- DALI, DMX and non-dim control options.
- 3-hour battery-backed emergency lighting options available on all models. Options include: Battery backup; battery backup with self test indicator or battery backup with DALI integration to allow remote monitoring and testing.
- Fully CE compliant.

Please see page 10 for order options.

Arcturus Slim Linear Profile (page 6)

> Arcturus Round Linear Profile (page 7)

(page 5) Arcturus Micro Linear Profile (page 4) Arcturus Linear Profile (page 3)

continued overleaf

⊠ sales@gds.uk.com ↓ +44 (0)117 325 0063 ⊕ www.gds.uk.com

Global Design Solutions Ltd United Kingdom Page 1 of 10 © GDS Ltd Doc: UK-211 • Release 0.0n Feb 2020 Reality Series Arcturus SPECIFICATION SHEET



Arcturus Recessed Linear Profile (page 8)

Arcturus Wall Washer Linear Profile (page 9)



Multiple mounting options

	Linear Profile	Micro Linear Profile	Concave Linear Profile	Slim Linear Profile	Round Linear Profile	Recessed Linear Profile	Wall Washer Linear Profile
	(page 3)	(page 4)	(page 5)	(page 6)	(page 7)	(page 8)	(page 9)
Suspended	۲	۲	۲	۲	۲		
Wall	۲	۲	۲	۲	٠		
Ceiling surface	۲	۲	۲	۲			
Ceiling recessed						۲	۲

Global Design Solutions Ltd United Kingdom **Reality** Series Arcturus SPECIFICATION SHEET



Arcturus Linear Profile

This model is available in suspended, wall or surface mounted variants, each with a profile width of 62mm. LED source options include a choice of CCTs, tunable white and colour-changing RGB+White. Multiple driver types (non-dim, DALI or DMX) are available and reside within the fixture body. A low UGR<19 option with a prismatic lens is also available.

Specifications

opoolinoaalonio					
Emitter options	Output (lm/m)	Power (W/m)	Efficacy (lm/W)		
Low	1299	13.4	97		
Medium	2532	25	101		
High	4183	44.6	94		
Colour temps.		3000K or 4000K. Other options include: Tunable white and RGBW			
Driver voltage	220-240	/AC			
CRI (Ra)	80				
SDCM	3-step MacAdam ellipse				
UGR	<19 with prismatic lens option				
Lifetime	50,000 h	ours (L ₈₀)			
IP rating	IP20				
Driver options	Non-dim	, DALI or DN	1X		
Lengths available					
Emergency opts.	3-hour battery-back up; available with or without self test indicator or DALI integration				
Warranty	5 years				
Body finish	White, black or aluminium (other RAL colours on request)				

Suspended mount variant







Indirect

Indirect

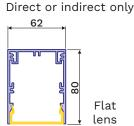
Wall and ceiling mount variant

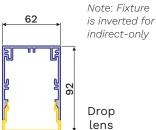




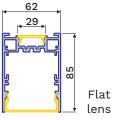
Direct

Dimensions

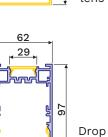




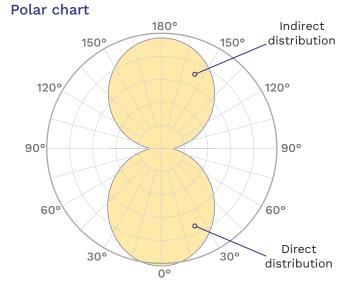
Direct plus indirect



62



lens



🖾 sales@gds.uk.com **L** +44 (0)117 325 0063 www.gds.uk.com

Global Design Solutions Ltd United Kingdom

Page 3 of 10 © GDS Ltd Doc: UK-211 • Release 0.0n Feb 2020



Arcturus Micro Linear Profile

This model is available in suspended, wall or surface mounted variants, each with a profile width of 25mm. LED source options include a choice of CCTs and colour-changing RGB+White. Multiple driver types (non-dim, DALI or DMX) are available and are external to the fixture.

Specifications

Emitter options	Output (lm/m)	Power (W/m)	Efficacy (lm/W)			
Low	1080	13.4	81			
Medium	2105	25	84			
Colour temps.	3000K or also avail	4000K. RGB able	W option			
Driver voltage	220-240\	/AC				
CRI (Ra)	80	80				
SDCM	3-step MacAdam ellipse					
Lifetime	50,000 hours (L ₈₀)					
IP rating	IP20					
Driver options	Non-dim	, DALI or DN	1X			
Lengths available						
Emergency opts.	 3-hour battery-back up; available with or without self test indicator or DALI integration 					
Warranty Body finish		ack or alum L colours oi				

Suspended mount variant



Direct

Wall and ceiling mount variant

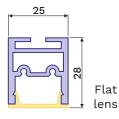


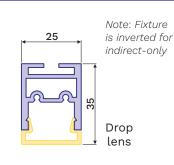


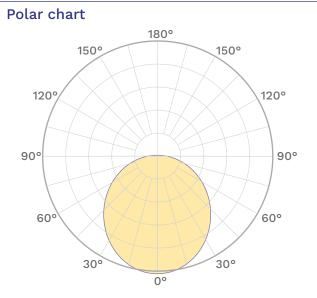
Indirect

Direct

Dimensions







Global Design Solutions Ltd United Kingdom Page 4 of 10 © GDS Ltd Doc: UK-211 • Release 0.0n Feb 2020




Arcturus Concave Linear Profile

This model is available in suspended, wall or surface mounted variants, each with a profile width of 50mm. LED source options include a choice of CCTs and colour-changing RGB+White. Multiple driver types (non-dim, DALI or DMX) are available and reside within the fixture body.

Specifications

Emitter options	Direct output (lm/m)	Indirect output (lm/m)	Efficacy Dir - Indir (lm/W)	Power Dir or Indir (W/m)
Low	889	1563	66 - 117	13.4
Med	1734	3046	69 - 122	25
High	2630	5033	59 - 113	44.6

Colour temps.	3000K or 4000K. RGBW option also available
Driver voltage	220-240VAC
CRI (Ra)	80
SDCM	3-step MacAdam ellipse
Lifetime	50,000 hours (L ₈₀)
IP rating	IP20
Driver options	Non-dim, DALI or DMX
Lengths available	0.6m, 0.8m, 1.0m, 1.2m, 1.4m, 1.6m, 1.8m, 2.0m, 2.5m or 3.0m
Emergency opts.	3-hour battery-back up; available with or without self test indicator or DALI integration
Warranty	5 years
Body finish	White, black or aluminium (other RAL colours on request)







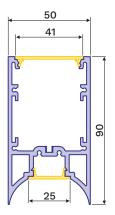
Direct & Indirect

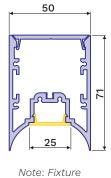
Direct

Indirect

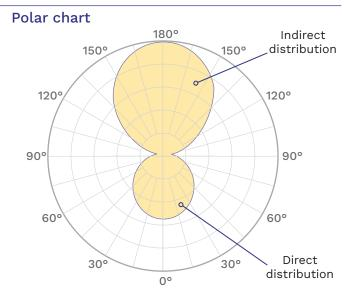
Direct

Dimensions





is inverted for indirect-only



Global Design Solutions Ltd United Kingdom



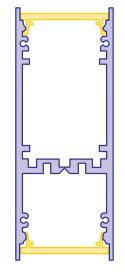
Arcturus Slim Linear Profile

This model has a profile width of just 33mm with direct and indirect illumination options, plus optional clusters of LED micro spotlights. LED source options include a choice of CCTs, tunable white and colourchanging RGB+White. Multiple external driver types (non-dim, DALI or DMX) are available.

Specifications

Emitter options	Direct output	Indirect output	Efficacy Dir - Indir	Power Dir or Indir	
	(lm/m)	(lm/m)	(lm/W)	(W/m)	
Low	1128	1495	84 - 112	13.4	
Med	2200	2602	88 - 104	25	
Colour temps.			4000K. Othe unable white		
Driver vo	ltage	220-240VAC			
CRI (Ra)		80			
SDCM		3-step MacAdam ellipse			
Lifetime		50,000 hours (L _{so})			
IP rating		IP20			
Driver op	otions	Non-dim, DALI or DMX			
Lengths available		0.6m, 0.8m, 1.0m, 1.2m, 1.4m, 1.6m, 1.8m, 2.0m, 2.5m or 3.0m			
Emergency opts.		3-hour battery-back up; available with or without self test indicator or DALI integration			
Warranty	/	5 years			
Body finish		White, black or aluminium (other RAL colours on request)			

Dimensions

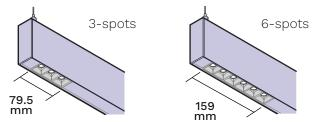


Birect spots

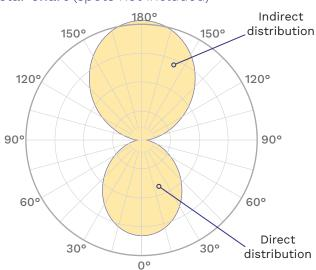


Optional spots

For additional direct illumination, clusters of 3 or 6 LED spots can be specified at each end. Spots are available with CCTs of 3000 or 4000K and also tunable CCT. Beam angles of 15°, 25° or 40° can be specified.



Polar chart (spots not included)



Direct and indirect

Global Design Solutions Ltd United Kingdom Page 6 of 10 © GDS Ltd Doc: UK-211 • Release 0.0n Feb 2020



Arcturus Round Linear Profile

This model is available in suspended or wall mounted variants, each with a profile diameter of 30mm. LED source options include a choice of CCTs, tunable white and colour-changing RGB+White. Multiple driver types (non-dim, DALI or DMX) are available and are external to the fixture.

Specifications

Emitter options	Direct output (lm/m)	Indirect output (lm/m)	Efficacy Dir - Indir (lm/W)	Power Dir or Indir (W/m)	
Low	1570	1570	117 - 117	13.4	
Med	3061	3061	122 - 122	25	
Colour temps.		2700K to 4000K. Other options include: Tunable white and RGBW			
Driver vo	ltage	220-240VAC			
CRI (Ra)		80			
SDCM		3-step MacAdam ellipse			
Lifetime		50,000 hours (L _{so})			
IP rating		IP20			
Driver op	otions	Non-dim, DALI or DMX			
Lengths available		0.6m, 0.8m, 1.0m, 1.2m, 1.4m, 1.6m, 1.8m, 2.0m, 2.5m or 3.0m			
Emergency opts.		3-hour battery-back up; available with or without self test indicator or DALI integration			
Warranty	/	5 years			
Body finish		White, black or aluminium (other RAL colours on request)			

Suspended mount variant

Indirect

Indirect

0°







Wall mount variant





Indirect

Dimensions Polar chart 180° Indirect Direct and indirect Indirect only distribution 150° 150° 20 Ø30 120° 120° Ø30 90° 90° 20 20 60° 60° Note: Fixture is inverted for indirect-only Direct 30° 30° distribution

⊠ sales@gds.uk.com ↓ +44 (0)117 325 0063 ⊕ www.gds.uk.com

Global Design Solutions Ltd United Kingdom Page 7 of 10 © GDS Ltd Doc: UK-211 • Release 0.0n Feb 2020



Arcturus Recessed Linear Profile

A low profile recessed variant, available with or without a visible edge trim. LED source options include a choice of CCTs, tunable white and colourchanging RGB+White. Multiple driver types (non-dim, DALI or DMX) are available and are external to the fixture.

Sne	cific	ations
Spe	CITIC	ations

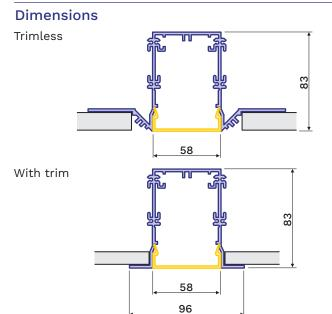
Emitter options	Output (lm/m)	Power (W/m)	Efficacy (lm/W)	
Low	1385	13.4	103	
Medium	2700	25	108	
High	4461	44.6	100	
Colour temps.	3000K or 4000K. Other options include: Tunable white and RGBW			
Driver voltage	220-240VAC			
CRI (Ra)	80			
SDCM	3-step MacAdam ellipse			
Lifetime	50,000 hours (L ₈₀)			

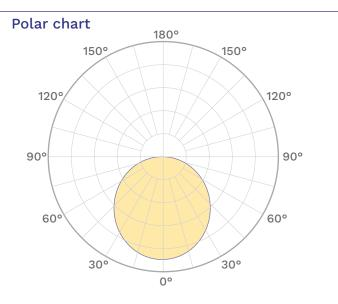
Lifetime	50,000 nours (L ₈₀)
IP rating	IP20
Driver options	Non-dim, DALI or DMX
Lengths available	0.6m, 0.8m, 1.0m, 1.2m, 1.4m, 1.6m, 1.8m, 2.0m, 2.5m or 3.0m
Emergency opts.	3-hour battery-back up; available with or without self test indicator or DALI integration
Warranty	5 years
Body finish	White, black or aluminium (other RAL colours on request)





Direct





Global Design Solutions Ltd United Kingdom

Page 8 of 10 © GDS Ltd Doc: UK-211 • Release 0.0n Feb 2020



Arcturus Wall Washer Linear Profile

An ultra low profile recessed variant designed with the sole purpose of washing adjacent wall surfaces with quality illumination. LED source options include a choice of CCTs and colour-changing RGB+White. Multiple driver types (non-dim, DALI or DMX) are available and are external to the fixture.

Spec	ificati	ions

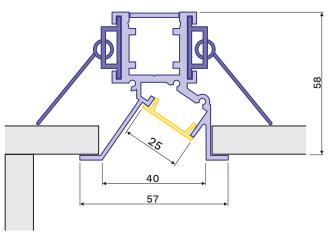
opcomoationo					
Emitter options	Output (lm/m)	Power (W/m)	Efficacy (lm/W)		
Low	1010	13.4	75		
Medium	1970	25	79		
Colour temps.	3000K or also availi	4000K. RGB able	W option		
Driver voltage	220-240\	/AC			
CRI (Ra)	80				
SDCM	3-step MacAdam ellipse				
Lifetime	50,000 hours (L ₈₀)				
IP rating IP20					
Driver options	Non-dim	, DALI or DN	1X		
Lengths available					
Emergency opts.	3-hour battery-back up; available with or without self test indicator or DALI integration				
Warranty	5 years				
Body finish		ack or alum L colours or			

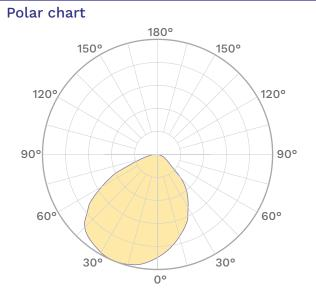


 \smile

Direct

Dimensions



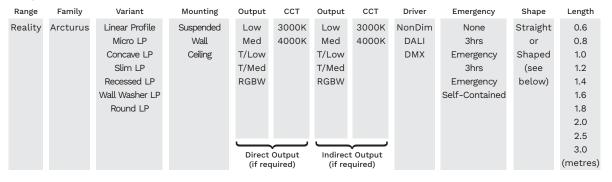


Global Design Solutions Ltd United Kingdom Page 9 of 10 © GDS Ltd Doc: UK-211 • Release 0.0n Feb 2020



Standard order options

The table below indicates the options that are available across the Arcturus range. Please contact the GDS sales department or use the GDS website to determine the correct order code for your choice of options.



Special-order shape configurations

Available on certain Shape Length A Length B Length C Arcturus variants: Square (metres) (metres) (metres) Rectangle • Linear Profile, L-Left • Concave Linear Profile, L-Right Cross • Slimline Linear Profile. T-Shape Append this matrix to the U-Shape Zed-Left main order code shown Zed-Right above. Shapes and lengths are demonstrated below: В А A А А А В в Straight Rectangle L-Left L-Right Square (STR) (REC) (SQ) (LL) (LR) в A В в А A с A A в в С С Cross T Shape U Shape Zed-Left Zed-Right (CX) (TEE) (US) (ZL) (ZR)

Note: All shapes are determined as viewed looking down from above.